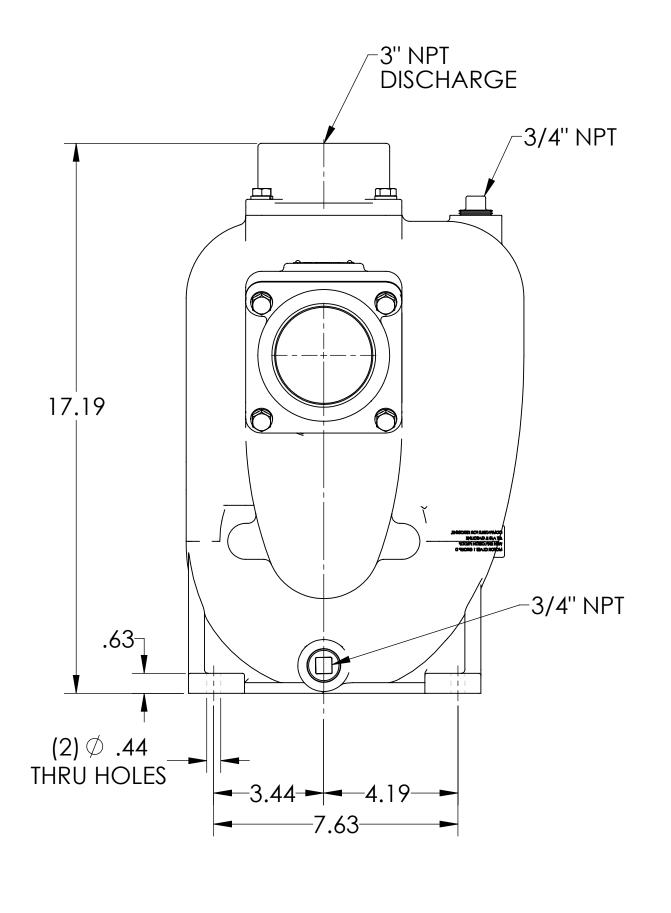
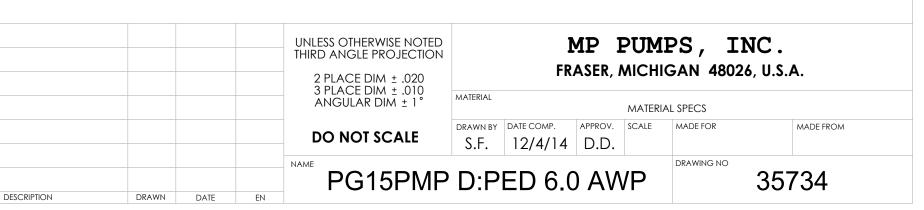
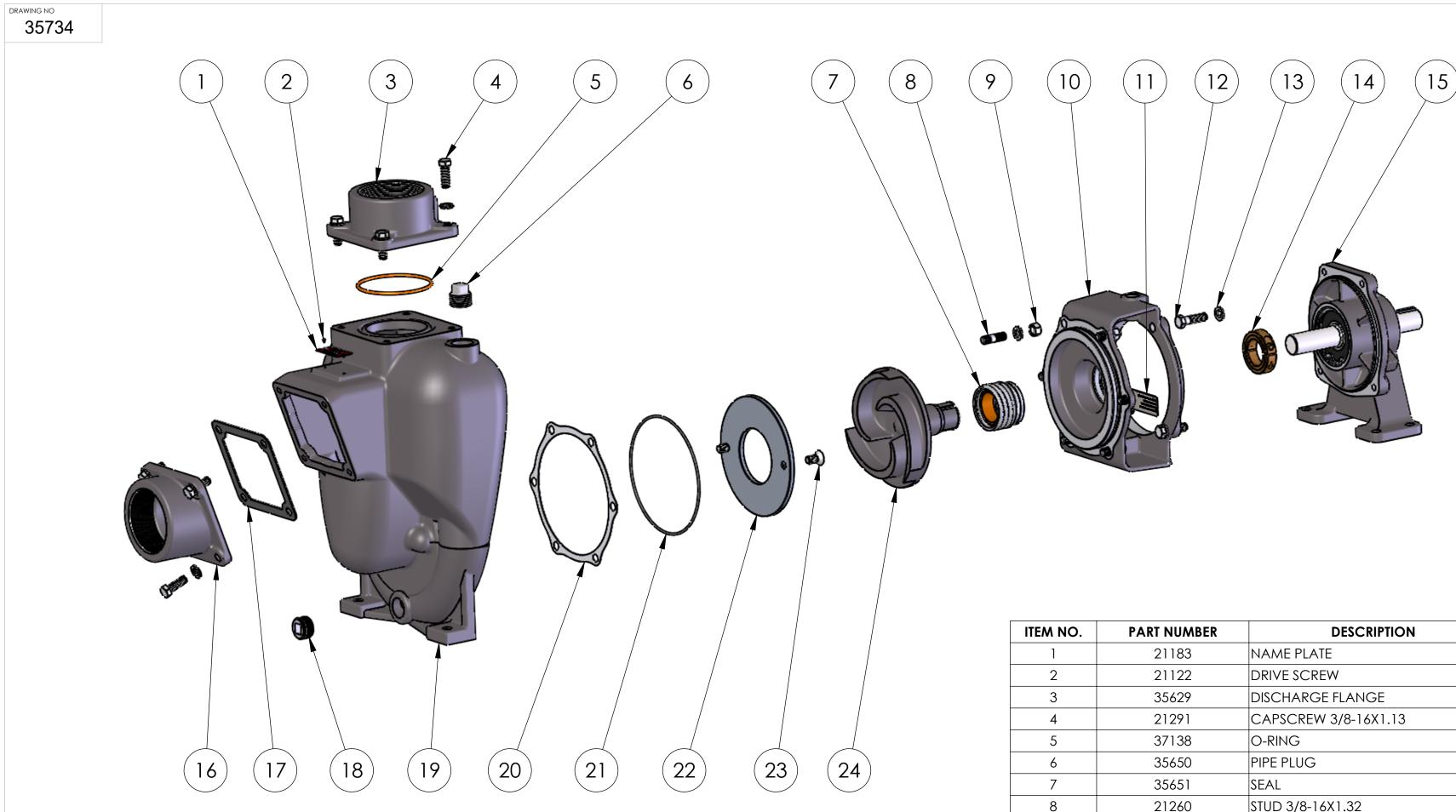



NOTE: THIS DRAWING OR PRINT, PROPERTY OF MP PUMPS INC., CONTAINS PROPRIETARY AND CONFIDENTIAL INFORMATION. IT SHALL BE USED ONLY AS APPROVED BY MP PUMPS AND SHALL NOT BE GIVEN TO OTHERS OR COPIED WITHOUT THE WRITTEN CONSENT OF MP PUMPS. RETURN TO MP PUMPS PROMPTLY WHEN REQUESTED. G F E D C B A REV DESCRIPTIO







NOTE: THIS DRAWING OR PRINT, PROPERTY OF MP PUMPS INC., CONTAINS PROPRIETARY AND CONFIDENTIAL INFORMATION. IT SHALL BE USED ONLY AS APPROVED BY MP PUMPS AND SHALL NOT BE GIVEN TO OTHERS OR COPIED WITHOUT THE WRITTEN CONSENT OF MP PUMPS. RETURN TO MP PUMPS PROMPTLY WHEN REQUESTED.



21183 21122	NAME PLAT	F		ALUMINUM	
21122		NAME PLATE			1
	DRIVE SCRE	DRIVE SCREW		304 SS	2
35629	DISCHARGE FLANGE		DUCTILE IRON	1	
21291	CAPSCREW 3/8-16X1.13			304 SS	8
37138	O-RING			VITON	1
35650	PIPE PLUG			316 SS	1
35651	SEAL			SC/C/VITON	1
21260	STUD 3/8-16	STUD 3/8-16X1.32		304 SS	6
21268	HEXNUT 3/8-16			304 SS	6
35632	ADAPTER			DUCTILE IRON	
35683	35683 NAME PLATE			303 SS	
21259	CAPSCREW 3/8-16			304 SS	4
21266	LOCKWASHER 3/8 X 1/8			304 SS	
35649	CLAMP			BRASS	
26163	PEDESTAL ASSEMBLY			CAST IRON	
35628	SUCTION FLANGE			DUCTILE IRON	
35630	GASKET			BUNA	
41481	PIPE PLUG			316 SS	
35625 HOUSING				DUCTILE IRON	
35721	35721 GASKET			KLINGERSIL	
29715	29715 O RING AS 568-162			VITON	
22242	242 WEAR PLATE			ALUMINUM T-6 CAST	
37115	SCREW FHS 3/8-16X3/4			304 SS	
23038	IMPELLER	IMPELLER		DUCTILE IRON	
THIRD AN 2 PLA 3 PLA ANGI	IGLE PROJECTION CE DIM ± .020 CE DIM ± .010 JLAR DIM ± 1°	MATERIAL   DRAWN BY   DATE COMP.	SER, MICI MAT PPROV. SCALL	HIGAN 48026, U.	
NAME				DRAWING NO	5734
	37138     35650     35651     21260     21268     35632     35632     35683     21259     21266     35649     26163     35628     35628     35630     41481     35625     35721     29715     22242     37115     23038     UNLESS C     3PLA     ANGE	37138   O-RING     35650   PIPE PLUG     35651   SEAL     21260   STUD 3/8-16     21268   HEXNUT 3/8     35632   ADAPTER     35683   NAME PLAT     21259   CAPSCREW     21266   LOCKWASH     35649   CLAMP     26163   PEDESTAL A     35628   SUCTION FL     35630   GASKET     41481   PIPE PLUG     35625   HOUSING     35721   GASKET     29715   O RING AS     22242   WEAR PLATI     37115   SCREW FHS     23038   IMPELLER     UNLESS OTHERWISE NOTED   THIRD ANGLE PROJECTION     2 PLACE DIM ± .010   ANGULAR DIM ± 1°     DO NOT SCALE   NAME	37138   O-RING     35650   PIPE PLUG     35651   SEAL     21260   STUD 3/8-16X1.32     21268   HEXNUT 3/8-16     35632   ADAPTER     35633   NAME PLATE     21259   CAPSCREW 3/8-16     21266   LOCKWASHER 3/8 X 1/8     35643   PEDESTAL ASSEMBLY     35649   CLAMP     26163   PEDESTAL ASSEMBLY     35628   SUCTION FLANGE     35630   GASKET     41481   PIPE PLUG     35625   HOUSING     35721   GASKET     29715   O RING AS 568-162     22242   WEAR PLATE     37115   SCREW FHS 3/8-16X3/4     23038   IMPELLER     UNLESS OTHERWISE NOTED   MI     THIRD ANGLE PROJECTION   PG15PMP D:PED 6.0	37138   O-RING     35650   PIPE PLUG     35651   SEAL     21260   STUD 3/8-16X1.32     21268   HEXNUT 3/8-16     35632   ADAPTER     35683   NAME PLATE     21259   CAPSCREW 3/8-16     21266   LOCKWASHER 3/8 X 1/8     35649   CLAMP     26163   PEDESTAL ASSEMBLY     35628   SUCTION FLANGE     35630   GASKET     41481   PIPE PLUG     35625   HOUSING     35721   GASKET     29715   O RING AS 568-162     22242   WEAR PLATE     37115   SCREW FHS 3/8-16X3/4     20308   IMPELLER     MAGULAR DIM ± 1*   MATERAL     MARE PLATE   S.F.     12/4/14   D.D.     ANGULAR DIM ± 1*   MATERAL     MAME   PG15PMP D:PED 6.0 AWP	37138   O-RING   VITON     35650   PIPE PLUG   316 SS     35651   SEAL   SC/C/VITON     21260   STUD 3/8-16X1.32   304 SS     21268   HEXNUT 3/8-16   304 SS     35632   ADAPTER   DUCTILE IRON     35683   NAME PLATE   303 SS     21259   CAPSCREW 3/8-16   304 SS     21266   LOCKWASHER 3/8 X 1/8   304 SS     35642   CLAMP   BRASS     26163   PEDESTAL ASSEMBLY   CAST IRON     35628   SUCTION FLANGE   DUCTILE IRON     35630   GASKET   BUNA     41481   PIPE PLUG   316 SS     35625   HOUSING   DUCTILE IRON     35721   GASKET   KLINGERSIL     29715   O RING AS 568-162   VITON     22242   WEAR PLATE   ALUMINUM T-6 C     37115   SCREW FHS 3/8-16X3/4   304 SS     23038   IMPELLER   DUCTILE IRON     ANGULAR DIM ± 1*   MATERAL SPECS   MADEFOR     ANGULAR DIM ± 1*   DO NOT SCALE   MATERAL SPECS   MATERA